doi:10.2533/chimia.2009.661

Chimia 63 (2009) 661–664 © Schweizerische Chemische Gesellschaft

Field Intercomparison of Air Quality Measurements in Switzerland

Jürg Brunner*

Abstract: As part of a national quality assurance programme of the Cercl'Air in cooperation with the Swiss Federal Office for the Environment (FOEN) and the Swiss Federal Office of Metrology (METAS) there have been intercomparisons of air quality monitoring stations of interested institutions in regular intervals since 1988. The former approach, alternating between calibrations with test gases of measuring stations on site and gathering mobile measuring units for additional comparative measurements every second year, had to be modified as mobile measuring stations have become increasingly sparse over the last years. The idea was to find a solution to combine the two types of intercomparison in one campaign. The problem was solved by assembling a mobile reference station for measuring air pollution, with the addition of equipment to provide test gases for the candidate instruments. With this mobile measuring unit, calibration with test gases and comparative measurements could be performed on site at the candidate air pollution monitoring stations. The results of the 2007 intercomparison campaign showed that the achieved quality improvements in air pollution measurements over the last twenty years – decrease of expanded uncertainties in intercomparisons by a factor of 4 to 7 depending on the type of pollutant – could be sustained.

Keywords: Air quality monitoring · Calibration · Intercomparison · Quality assurance · Quality control

1. Introduction

The Cercl'Air expert group on quality assurance in air pollution monitoring appointed UGZ with the task of carrying out the intercomparison 2007 for air quality measurements. The decreasing number of mobile measuring units had delayed the intercomparison of 2005 as there were no longer enough possible participants. In addition, the mobile units often had to be assembled specially for these occasions and their state did not reflect real life conditions exactly. The expert group for quality assurance in air quality monitoring, Cercl'Air, responsible for the intercomparisons, sought a new approach to the intercomparison of air quality measurements in Switzerland.^[1]

UGZ, the centre for quality assurance in OSTLUFT, had been performing intercomparisons of air monitoring stations for several years already.^[2–7] Our approach consisted of a mobile, motorised reference air pollution monitoring station for comparative measurements on site of the candidate stations. The monitoring station was additionally equipped with the necessary means to perform calibrations with test gases.

2. Experimental

The intercomparison took place at 20 air pollution monitoring sites of 16 communal, cantonal or national institutions. The reference station, a mobile box cart van, was equipped as listed in the Table. Each Tuesday the reference station was moved and immediately powered up next to a measuring station. The reference instruments for gaseous compounds were calibrated after heating up. On Wednesday calibrations of the candidate instruments with test gases (nitrogen monoxide NO, nitrogen dioxide NO₂, sulphur dioxide SO₂ and ozone O₃) and calibration of the sample flow of the high volume PM10 samplers were performed. The calibration gas mixtures were produced on site: NO and SO, by dynamic dilution of highly concentrated gas mixtures in pressure bottles, O₂ by a transfer calibration standard. The gas calibration mixtures were given in at least two amount fractions, beside zero air, to reference and candidate instrument simultaneously. For the calibration two PTFEtubes were used, one for NO and SO₂, the other for O₃. Exhaust tubes led off excess calibration gas and reduced possible pressure influences. During the calibration of the candidate instrument for SO₂ the interference of NO on the signal of SO, was determined. For SO₂ and O₃ losses were expected and determined by connecting the calibration tubes to the reference instruments and taken into consideration for the evaluation. NO₂ in a low concentrated pressure bottle was supplied to candidate and reference instruments directly. The sample flow of the Digitel high volume samplers

Table. Instrumentation of the reference station

Instrumentation	Reference Instrument Type	Serial Nr.	Year
Nitrogen oxides	Horiba APNA 370	G0300L0L	2006
Ozone	Horiba APOA 370	G0100U75	2006
Sulphur dioxide	Horiba APSA 370	EHPT0000	2006
Particulate Matter PM10 (gravimetric)	Digitel DHA-80	322-N	1997
Ozone calibration unit	Horiba APOA 360CE OZGU	004004	2000
Dynamic dilution	Bronkhorst E-7402	M4208162A	2004

*Correspondence: J. Brunner Umwelt- und Gesundheitsschutz Zürich (UGZ) Leistungszentrum Qualitätssicherung OSTLUFT Walchestrasse 31 CH-8021 Zürich Tel.: +41 44 412 28 32 Fax: +41 44 270 94 53 E-Mail: juerg.brunner@zuerich.ch

METROLOGY IN CHEMISTRY

for particulate matter PM10 was calibrated by means of a turbine flow meter. After the calibration simultaneous measurements of outdoor air were performed until the next transfer to a monitoring site.

3. Metrological Traceability

Traceability means that the result of a measurement can be related to a measurement standard, national or international, and that these relations are documented. Measuring instruments have to be calibrated by using standards, which themselves are traceable. The means of calibration for the intercomparison could be retraced directly or indirectly to the corresponding national measurement standard in an unbroken metrological traceability chain (Fig. 1).

4. Evaluation

The intercomparison factors for NO, SO_2 and O_3 were calculated as slopes of a linear regression analysis, forced through the origin, of the zero-corrected calibration signals of the candidate instrument and the corresponding calibration gas amount fraction. It gives a recovery factor for the calibration gas mixtures used (Fig. 2).

As two out of the three pressure bottles used for the calibration of NO₂ showed an increasing amount fraction during the calibration tests, the intercomparison factor had to be calculated as the fraction of the zero-corrected data of the candidate instrument to the zero-corrected data of the reference instrument. For all gaseous compounds the expanded uncertainty in the intercomparisons was determined.

The evaluation of the comparative measurements on outdoor air was performed by linear regression analysis of half hour means for the gaseous components and daily means for the measurements of particulate matter PM10 with the Digitel high volume sampler.

5. Results

5.1 Calibration with Test Gas Mixtures

The intercomparison factors for the gaseous compounds and for the sample flow of the particulate instruments (Fig. 3) show a good accordance of the candidate and the reference instruments. The distinctively high zero values for NO_2 in the measurement of zero air were measured by all instruments of the same type and producer, probably due to an interference of a component contained in the zero air. Low intercomparison factors for NO_2 may indi-

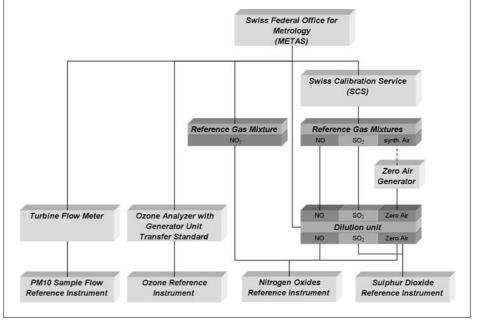


Fig. 1. Traceability of the reference measuring instruments used for the intercomparison 2007 to national measurement standards.

cate insufficient converter efficiency in the catalytic conversion of NO_2 to NO of the chemiluminescence monitors.

Unfortunately, most of the participating institutions have only limited knowledge of the uncertainty of their measurements. The indicated expanded uncertainties take into account only the uncertainty contributions of calibration means and the linear regression analysis.

5.2 Comparative Measurements on Outdoor Air

In addition to the calibration settings of the measuring instruments the results of outdoor air pollution measurements (Fig. 4) depend on the sample system used. Residence time and cleanliness, small leaks and solenoid valves used in the sample path may influence the measurements. O_3 reacts with NO in forming NO₂ during resi-

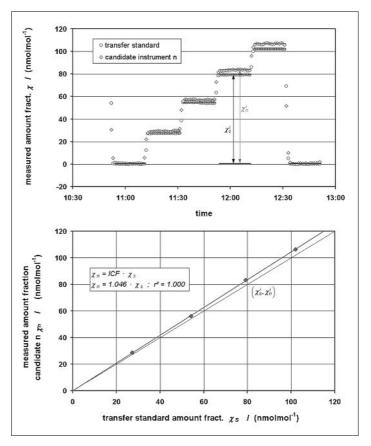


Fig. 2. Example for the calculation of an intercomparison factor (ICF) for ozone.

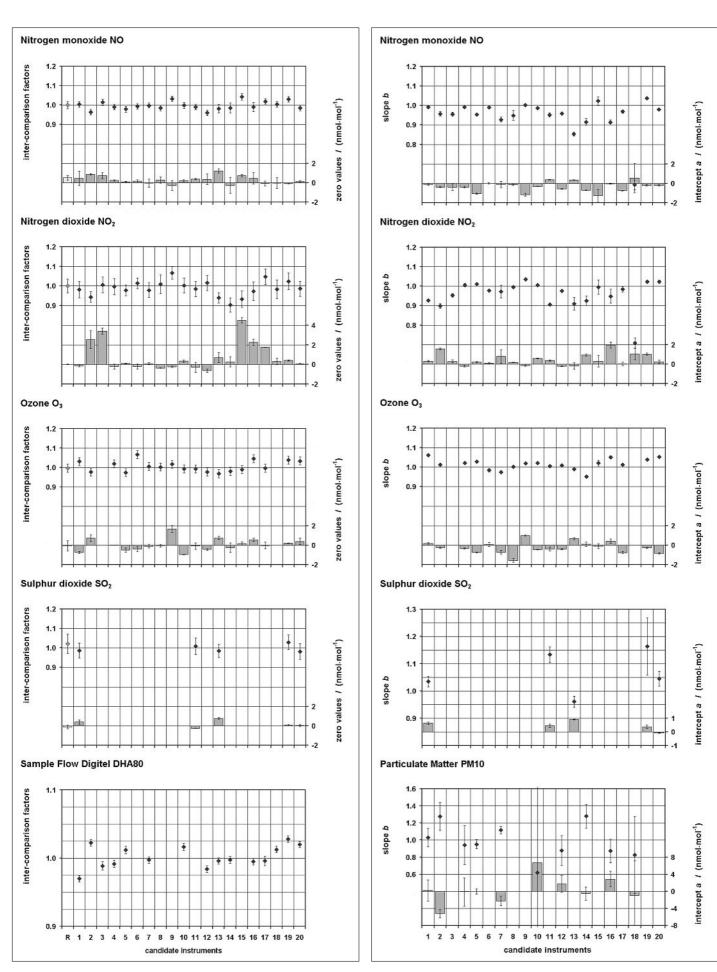


Fig. 3. Intercomparison factors • and slopes with corresponding uncertainties for gaseous compounds and sample flow of the high volume samplers for PM10 (R: Reference).

Fig. 4. Slope \bullet and intercept a with corresponding uncertainties of the comparative measurements on outdoor air.

dence in the sampling system. Most of the candidate measurement data show more or less pronounced evidence of chemical reactions in the sampling system, lower recoveries for NO, negative intercepts in the case of O_3 and NO and positive intercepts in the case of NO_2 . An extreme case is the measured data for nitrogen oxides for candidate 18, where on the basis of the comparative measurements, a non-working bypass pump could be identified as the reason for the deviation.

The above-average uncertainty of the SO_2 measurements of candidate 19 indicates a technical problem with the instruments or a possible interference of non-identified compounds.

The interpretation of the comparative measurements for particulate matter PM10 is more difficult. Although the calibration of the sample flow showed good results for all participants, the variance in the data of some institutions is clearly too high. Candidate 10 had a malfunction of the high volume sampler, the remaining three values were very close and the regression analysis gives an inconsistent result. As gravimetric determinations of dust samples on a filter should not be any problem, the reason lies most probably in the conditioning of the filters before gravimetric analysis of sampled particulates. Another, though less probable, reason might be leaking filter rings during sampling.

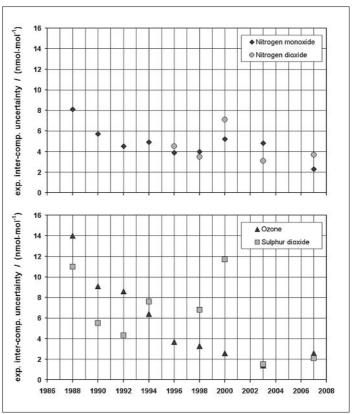
As for the calibration experiments the indicated expanded uncertainties contain only the uncertainties of the parameters of the linear regression analysis.

6. Conclusion

The evolution of expanded uncertainties in intercomparisons since 1988 (Fig. 5) shows a clear decrease for all gaseous compounds.^[8–13] This improvement has a direct impact on the comparability of air pollution measurements and has several causes:

- Increasing efforts to retrace measuring instruments and calibration means to national standards (certified gas mixtures, METAS campaigns for the calibration of O₃-transfer standards and other calibration means);
- Improved fabrication techniques in the production of bottled high-pressure gas mixtures;
- Improved dilution techniques for highly concentrated gas mixtures;
- Several new generations of measuring instruments with better characteristics developed in the last twenty years. Nevertheless the calibration of the

measuring instruments and the traceability to national standards is just one aspect. As the results of the comparative measure-



ments of the actual intercomparison indicate, other experimental factors influence the results of air pollution measurements, especially inappropriate or even faulty sampling systems. In this area, there seems to be future potential for optimisation in measuring gaseous air pollutants.

For future intercomparisons more stable calibration means, such as permeation tubes or gas phase titration, may be better options, in place of high-pressure bottles with low amount fractions of NO_2 .

Another important conclusion to arise from this intercomparison campaign is the limited knowledge of the uncertainty of their measured data by almost all of the participants. For future intercomparisons and interpretation of the results, it is imperative to have a better knowledge about uncertainty contributions originating from the candidate instruments.

Abbreviations

Cercl'Air	Swiss Society of Air Hygiene	
FOEN	Swiss Federal Office for the	
	Environment (FOEN)	
METAS	Swiss Federal Office of	
	Metrology	
OSTLUFT	Association of the eastern	
	cantons of Switzerland and the	
	Principality of Liechtenstein for	
	Air Pollution Monitoring	
SCS	Swiss Calibration Service	
UGZ	Umwelt- und Gesundheitsschutz	
	Zürich (UGZ)	
	(Environment and Health	
	Protection of the City of Zurich)	

Received: June 15, 2009

Fig. 5. Evolution of expanded uncertainties for the amount fractions of gaseous NO, NO_2 and O_3 , SO_2 in intercomparisons since 1988.

- Cercl'Air, Qualitätssicherung von Immissionsmessungen für Gase und Partikel in der Schweiz – Empfehlung, Empfehlung Nr. 13, Herisau, 2009.
- J. Brunner, 'OSTLUFT/UGZ, OSTLUFT Ringkalibration und Vergleichsmessungen 2001', Bericht Nr. QS2001_001, Zürich, 2001.
- [3] J. Brunner, 'OSTLUFT/UGZ, OSTLUFT Ringkalibration und Vergleichsmessungen 2002', Bericht Nr. QS2002_002, Zürich, 2002.
- [4] J. Brunner, 'OSTLUFT/UGZ, OSTLUFT Ringkalibration und Vergleichsmessungen 2003', Bericht Nr. OS2004 001, Zürich, 2004.
- [5] J. Brunner, 'OSTLUFT/UGZ, OSTLUFT Ringkalibration und Vergleichsmessungen 2004', Bericht Nr. QS2004_002, Zürich, 2004.
- [6] J. Brunner, 'OSTLUFT/UGZ, OSTLUFT Ringkalibration und Vergleichsmessungen 2005', Bericht Nr. QS2005_001, Zürich, 2005.
- J. Brunner, 'OSTLUFT/UGZ, OSTLUFT Ringkalibration und Vergleichsmessungen 2006', Bericht Nr. QS2006_001, Zürich, 2006.
 INFRAS/BUWAL, 'Ringversuche und Ring-
- [8] INFRAS/BUWAL, 'Ringversuche und Ringkalibrationen als Mittel der Qualitätssicherung', 1993.
- [9] Ökoscience Lufthygiene AG/BUWAL, 'Bericht Ringkontrolle 1994 in der Schweiz', Bericht Nr. 104472, Zürich/Chur, 1995.
- [10] INFRAS/BUWAL, 'Ringversuch Immissionsmessungen 1996 in Bern, Zürich', 1997.
- [11] Ökoscience Lufthygiene AG/BUWAL, 'Ringkontrolle 1998 in der Schweiz, Zürich/Brugg/ Chur', 1999.
- [12] INFRAS/BUWAL, 'Ringversuch Immissionsmessungen 2000 in Basel, Zürich/ Bern', 2000.
- [13] Kull Instruments/Cercl'Air/BAFU, 'Ringkontrolle 2003 in der Schweiz, Oftringen', 2004.